College Navigator

Tara Lawley Federal Committee on

Statistical Methodology

National Center for Education Statistics

Conference

(NCES)

October 23, 2024



Integrated Postsecondary Education Data System (IPEDS) Data Tools



Your primary source for information on U.S. colleges, universities, and technical and vocational institutions.



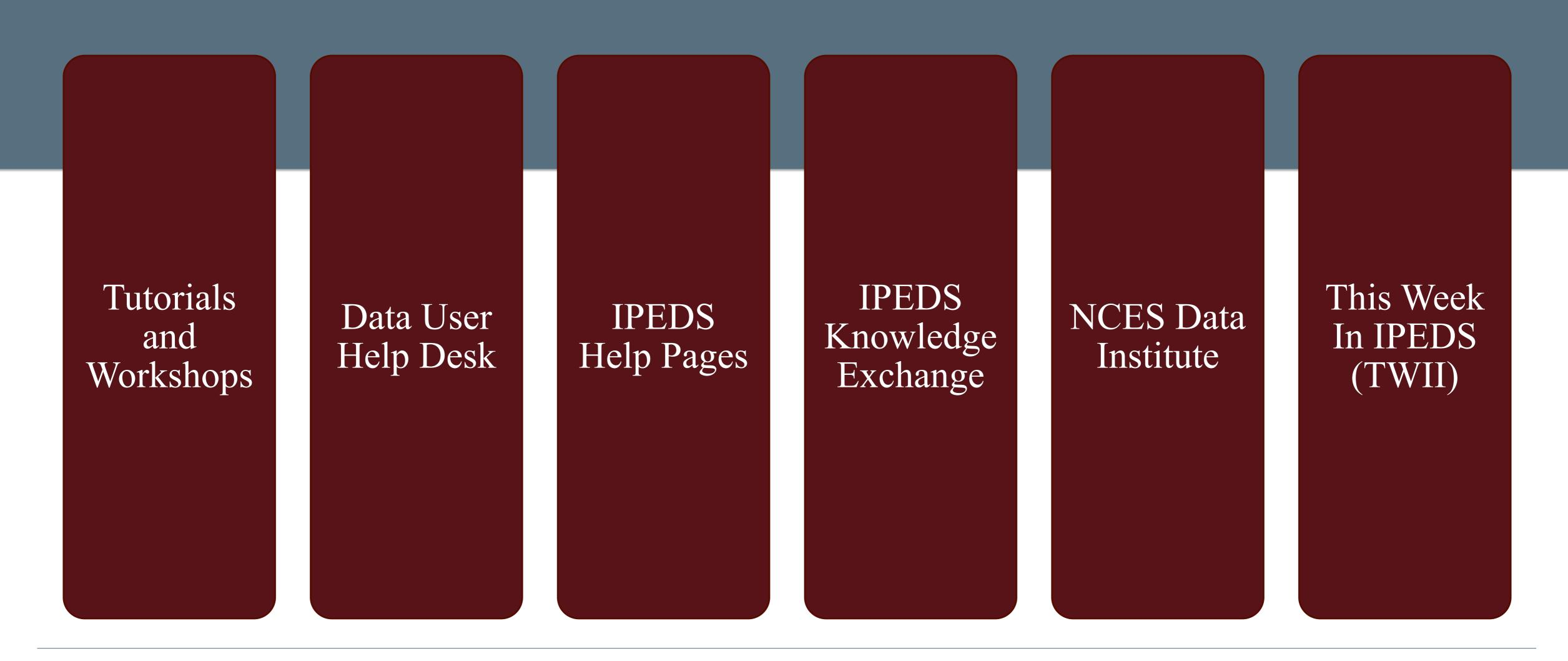


About the IPEDS Data Tools

| Search tables and publications | Learn about an institution | Create custom data analyses | Download data | |
|--------------------------------|----------------------------|--------------------------------|----------------------|---|
| | | Custom Data Feedback Report | Access database | |
| Data Explorer | College Navigator | Data Trends | Compare institutions | |
| Publications and Products | Data Feedback Report | Group Statistics | Complete data files | , |
| | | Summary Tables | Custom data files | |



IPEDS Data Tools Resources





IPEDS resource pages/brochures and NCES blog posts

Resource Pages/Brochures

IPEDS Integrated Postsecondary Education Data System

The Data * Your Data *

<u>Home</u> > <u>Use The Data</u> > Institutional Groupings in IPEDS

Institutional Groupings in IPEDS

> Institutional Grouping Variables Available in IPEDS Data Products

Institutional Grouping Variables Not Currently Available in IPEDS Data Products

Guidance for Data Users

Institutional Groupings in IPEDS: Considerations for Data Use and **Analysis**

The Integrated Postsecondary Education Data System (IPEDS) represents the universe of U.S. postsecondary institutions eligible to participate in any of the Title IV federal student financial assistance programs, which included more than 6,000 institutions in 2022-23. In practice, however, data users are often interested in exploring only a subset of the broader universe of institutions.

For example, an academic researcher or policy analyst may be interested in "community colleges" in a particular state or "flagships universities" in all states. Similarly, an institutional research analyst may be most interested in comparing a small number of "peer institutions" for benchmarking purposes.

IPEDS data products—like web-based data tools and data files—include variables that may be useful for grouping institutions by selected characteristics. Data users may also identify their own institutional group of interest using sources or lists outside of IPEDS. This resource page provides an overview of how to understand, identify, and create institutional groupings within IPEDS data products.

Institutional Grouping Variables Available in IPEDS Data Products

Data users may find it useful to filter the IPEDS universe into smaller institutional groupings that are more meaningful for analysis and comparison. The following table presents common institutional grouping variables included in IPEDS data tools and files.

Common Institutional Grouping Variables Available in IPEDS

| Survey Component | Variable ¹ | Description |
|---|-----------------------|--|
| Institutional Characteristics Header (IC-H) | Control | Whether an institution is operated by publicly elected or appointed officials (public control) or by privately elected or appointed officials and derives its major source of funds from private sources (private control). Institutions under private control are further classified as either nonprofit or for-profit. |

NCES Blog

NCES Blog

National Center for Education Statistics

 Celebrating the ECLS-K:2024: Providing Key National Data on Our Country's Youngest Learners Measuring Student Safety: New Data on Bullying Rates

Using IPEDS Data: Available Tools and Considerations for Use

march 6, 2024 NCES Blog Editor FAQs, General





The Integrated Postsecondary Education Data System (IPEDS) contains comprehensive data on postsecondary institutions. IPEDS gathers information from every college, university, and technical and vocational institution that participates in federal student financial aid programs. The Higher Education Act of 1965, as amended, requires institutions that participate in federal student aid programs to report data on enrollments, program completions, graduation rates, faculty and staff, finances, institutional prices, and student

These data are made available to the public in a variety of ways via the IPEDS Use the Data webpage. This blog post provides a description of available IPEDS data tools as well as considerations for determining the appropriate tool to use.

Available Data Tools

IPEDS provides data tools for a variety of users that are organized into three general categories: (1) Search Existing Data, (2) Create Custom Data Analyses, and (3) Download IPEDS Data.

Search Existing Data

Users can search for aggregate tables, charts, publications, or other products related to postsecondary education using the Data Explorer or access IPEDS data via NCES publications like the Digest of Education Statistics or the Condition of Education.

Create Custom Data Analyses

Several data tools allow users to create their own custom analyses with frequently used and

College Navigator

College Navigator is a free consumer information tool designed to help students, parents, high school counselors, and others access information about postsecondary institutions.

Note that this tool can be found on the Find Your College webpage (under "Search for College"), along with various other resources to help users plan for college.



IPEDS data tools and functionality

| Data Selection | | | | | | | | Data Extraction | | | | |
|---|---------------------------|---------------------------|------------------------|----------------|--------------------|----------------------------|--------------------|--------------------------|-----------------------|-------------|-----------------|--------------------------------------|
| | Quick access ¹ | Data release ² | Select institutions | Multiple years | Access raw data | Institution- level data | All data available | Save/upload institutions | Save/upload variables | Export data | Produce visuals | Toggle between tools ³ |
| College Navigator | ~ | ② | ✓ | | ✓ | ✓ | available | institutions | Variables | ~ | ~ | between tools |
| Data Explorer | / | <i></i> ⊘⊘ | | ~ | | | | | | / | | |
| Publications & Products Data Feedback | ~ | ② | | ~ | | | | | | ~ | | |
| Report Data Feedback Report | ~ | ② | | | | | | ~ | | | ~ | |
| Custom Data Feedback Report | | ② | > | | | | | ✓ | | | ✓ | |
| Statistical Analysis Report | | ② | > | | ✓ | > | | ✓ | | > | ~ | |
| Data Trends | ✓ | ⊘ ⊘ | ~ | ~ | | | | | | ~ | ~ | |
| Look up an Institution | | | | | | | | | | | | |
| Institution Profile | ~ | > | | ~ | < | > | | | | | ✓ | |
| Reported Data | ~ | ⊘ ⊘ | > | ~ | ~ | \ | > | | | | | |
| Statistical Tables | | ⊘ ⊘ | > | ~ | | | > | ~ | ~ | 50 | ~ | > |
| Summary Tables | ~ | <i>୍ଚ</i> ାଡ | > | ~ | | ~ | | ~ | | ~ | ~ | ~ |
| Compare Institutions | | <i>୍ଚ</i> ାଡ | > | ~ | ~ | ~ | ~ | ~ | ~ | 250 | | ~ |
| Custom Data Files | | <i>୍ଚ</i> ାଡ | / | ~ | ~ | ~ | ~ | | | ~ | | ~ |
| Complete Data Files | ~ | <i>୍ଚ</i> ାଡ | | | ~ | > | ~ | | | ~ | | |
| Access Database | ~ | ୍ଚ ଠ | | | ~ | ~ | ~ | | | ~ | | |
| ¹ Provides data in fewer than 3 steps. ² = Provisional Release only for most current year = Final Release = Provisional Release only for most current year (replaced by Final data once they become available) ³ Users keep institution and variable selections when switching between tools | | | | | | | | | | | | |



College Navigator







- Refine your search with More Search Options to select additional search criteria.
- Build a list of schools using My Favorites for side-by-side comparisons.
- Pinpoint school locations with an interactive map.
- Export search results into a spreadsheet.
- Save your session including search options and favorites.
- Add College Navigator to your browser search bar.

College Affordability and Transparency Center



About

Browse lists of institutions with the highest and lowest tuition & fees and net price, and lists of institutions not meeting the 90/10 revenue requirement. <u>» GO</u>

English Español

ADDITIONAL RESOURCES

Preparing for your Education

Find out what you need to do to prepare for education beyond high school. <u>» GO</u>

Financial Aid

Apply for Federal Student Aid on FAFSA. » GO

Postsecondary Education Outcome Measures: ED, DOD, and VA

ED, DOD, and VA have identified a set of potential education outcome measures for Veterans and service members. <u>» GO</u>

Careers

Deciding on a career? Consult the bls.gov Occupational Outlook Handbook. » GO



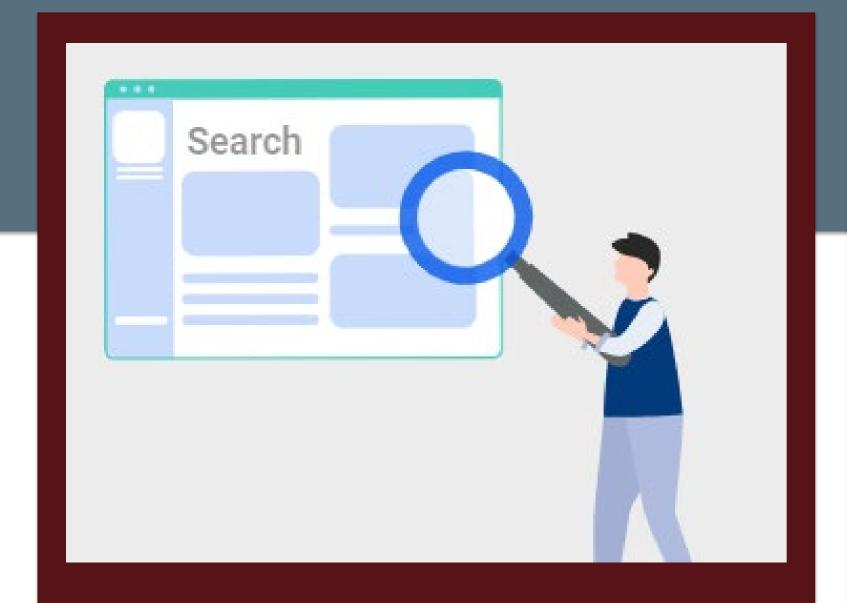
9

Development and Goals


- College Navigator replaced the College Opportunities Online Locator (COOL) in 2007. It is the U.S. Department of Education's primary source for comparing postsecondary institutions that participate in federal student financial aid programs.
- The purpose of Navigator is to:
 - Inform students and families about college options
 - Provide consumer disclosures in simple and understandable terms
 - Ensure that information is up-to-date, useful, and relevant
- In 2008, the Higher Education Opportunity Act (HEOA) detailed several new data requirements to be included on the College Navigator website. Most of the data included on the site are collected through IPEDS.



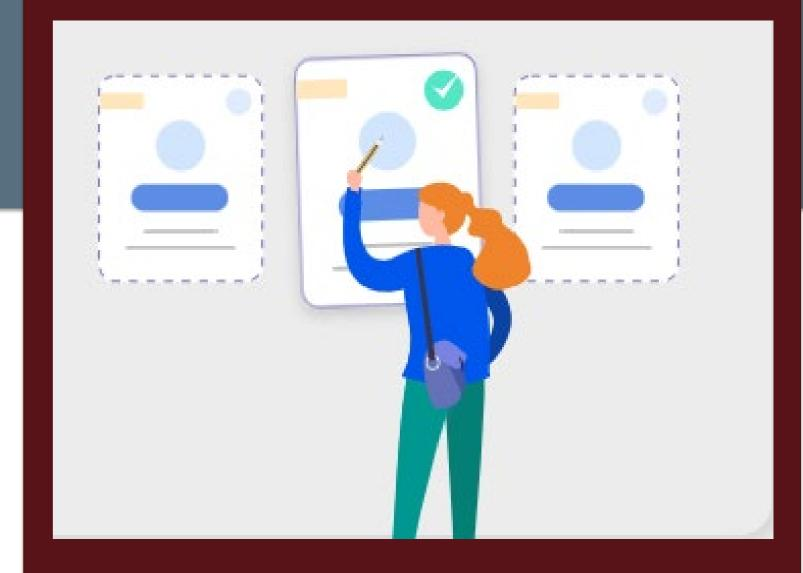
Use Cases



Students can find college options by filtering on important criteria, such as location and financial aid



Families can use the multiyear tuition calculator and net price calculator tools to make a budget for going to college



School counselors can create a list of colleges that offer specific academic programs based on a student's interests



Statistics Included

| L |
|-----|
| ost |
| UDL |

Total tuition and fees

Average cost of living

Total and average financial aid

Average cost after financial aid

Student characteristics

Total enrollment, disaggregated by student characteristics

Retention and graduation rates, disaggregated by student characteristics

Costs, financial aid, retention, and graduation rates for veterans

Consumer information

Number of degrees awarded by major each year

Number of students in varsity athletic programs*

Number of on-campus crimes for past three years*

Loan default rates for past three years*



^{*} Data collected through other Department of Education data collections

Data Sources

Data Sources

Integrated Postsecondary Education Data System (IPEDS)

Office of Postsecondary Education (OPE)

Federal Student Aid (FSA)





Quality Control

Edits within the Data Collection System

Compare data to prior years of data

Compare data to expected high and low values

Check values across survey components

Post-collection follow up with institutions

Review of missing and outlier data

Review of text-based responses

Feedback and training for institutions

Data Feedback Reports sent to data providers and to institutional CEOs

Training on public uses of IPEDS data

Training on benchmarking



^{*} Data collected through other Department of Education data collections



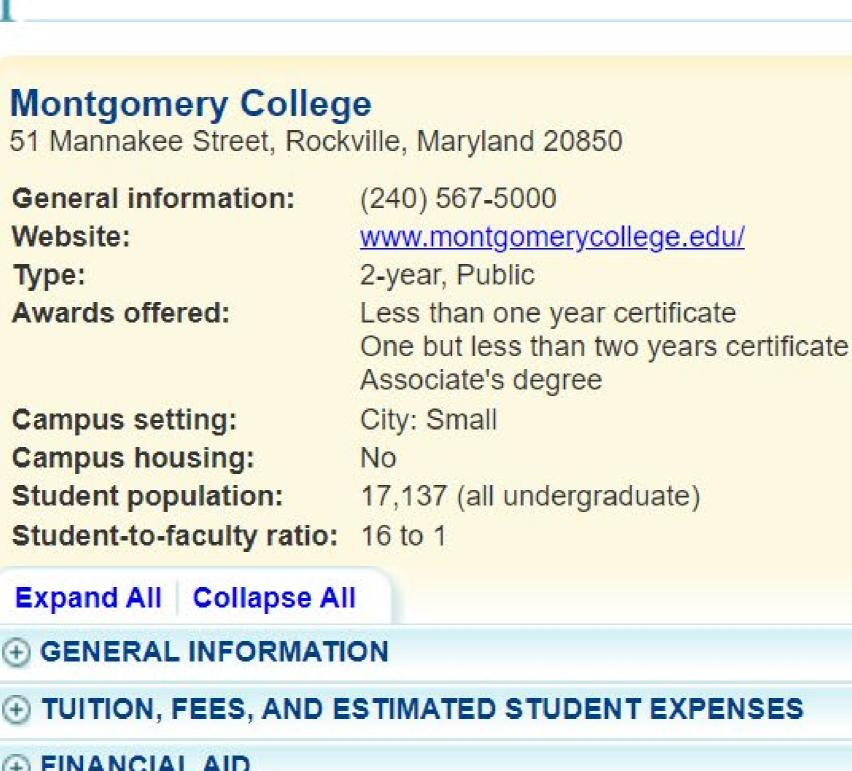







MY FAVORITES (0)







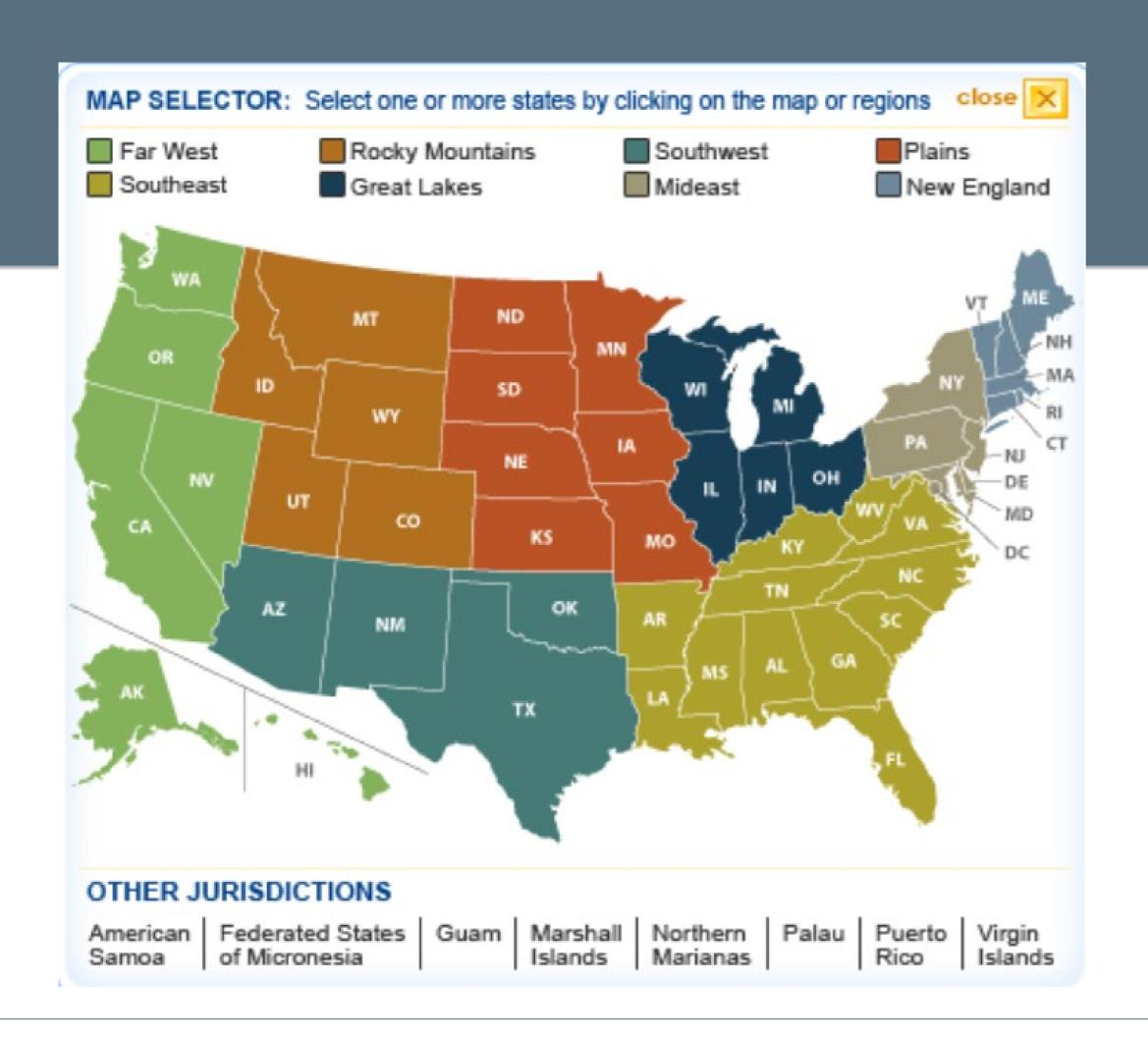


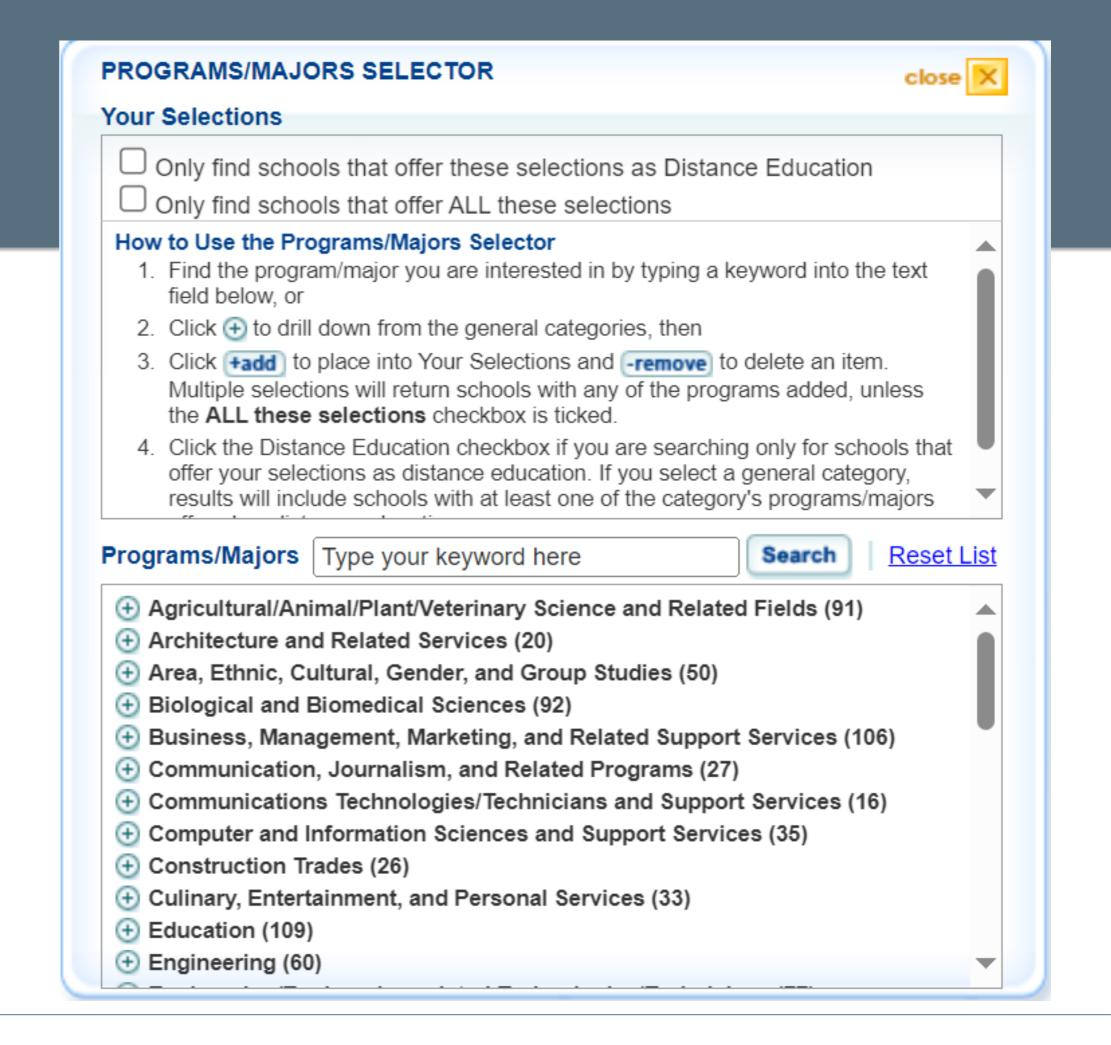
IPEDS ID: 163426 OPE ID: 00691100

- **① TUITION, FEES, AND ESTIMATED STUDENT EXPENSES**
- FINANCIAL AID
- NET PRICE
- ENROLLMENT
- ADMISSIONS
- RETENTION AND GRADUATION RATES
- (+) OUTCOME MEASURES
- PROGRAMS/MAJORS



Map and Program Search Features







Demonstration



Next Steps

NPEC Research

Work with the National Postsecondary
Education Cooperative (NPEC) to identify
future improvements to the College Navigator
based on commissioner research

User Experience Research

User experience research planned for all IPEDS data tools to help:

Identify audiences

Streamline tools

